FC+VTX+Brushed ESC AIO PCB

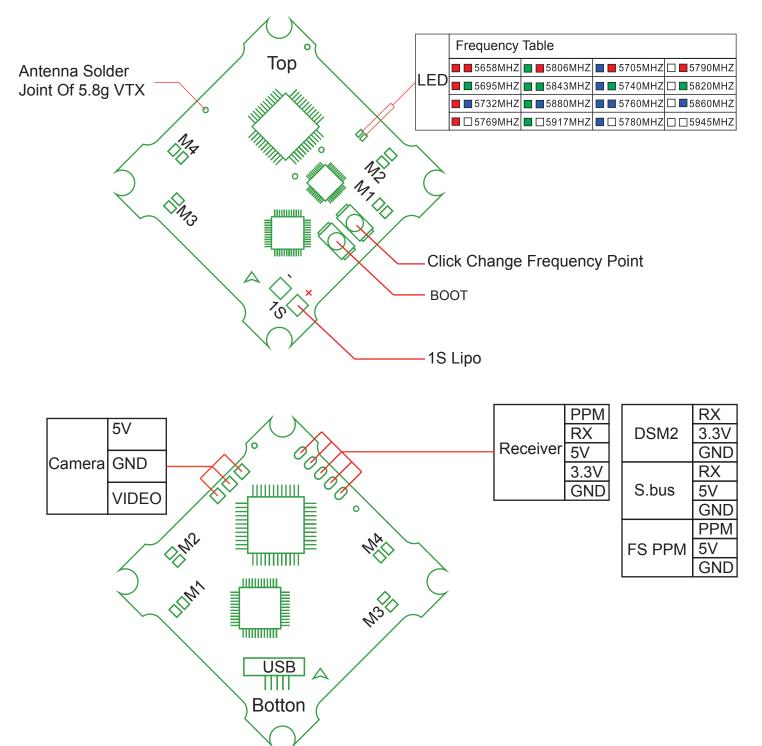
Configuration:

FC: Micro F3(Betaflight) VTX: 25mW/16CH

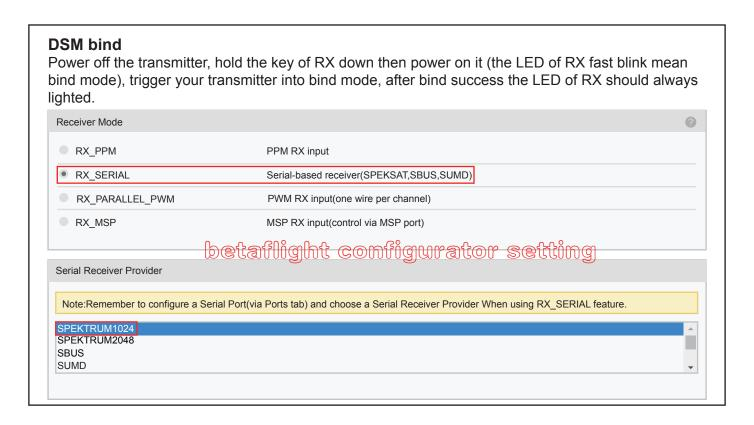
ESC: Four-way Brushed ESC, Motor Socket Use 1.25mm-2p

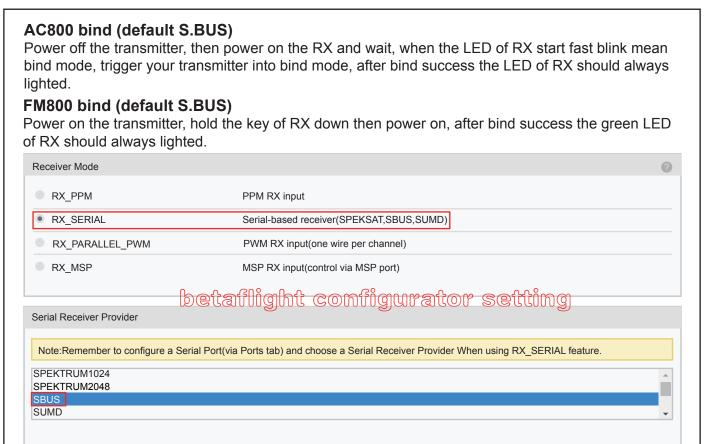
Voltage:1s Lipo Weight: 3.2g

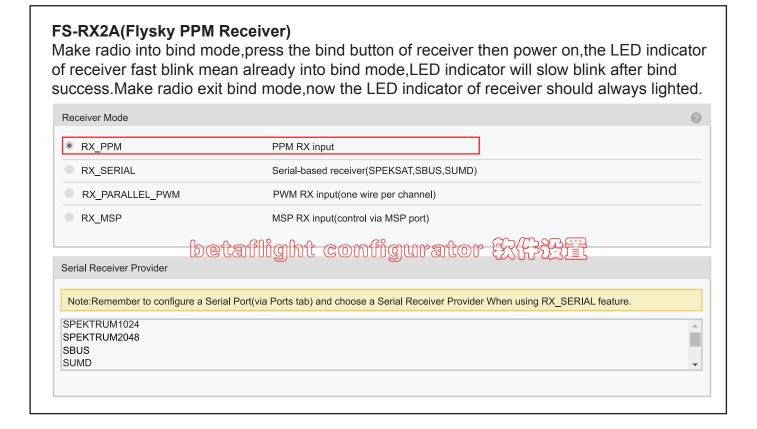
Mounting Hole Size : 26*26mm Whole Size : 29.3*29.3mm



Instruction For RX Receiver







AC800 Switch to PPM output

RX output S.BUS after bind, if you want switch to PPM, please power off the transmitter, then power on the RX and wait, when the LED of RX start fast blink, keep wait 30 seconds, then trigger your transmitter into bind mode, after bind success the LED of RX should always lighted about 10 seconds blink 1 time.

FM800 Switch S.BUS or PPM output

Power off the transmitter, hold the key of RX down 6 seconds then release (time too long or too short both doesn't work), then the green LED blink fast mean PPM output now, blink slow mean S.BUS (click the key when green LED blink will switch between PPM or S.BUS).